
RAM® 1" BALL ADAPTER FOR GoPro® Hero ASSEMBLY GUIDE

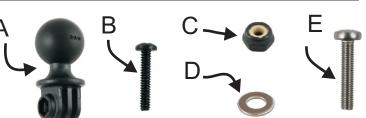
PARTS INDEX:

- A. RAM® BALL ADAPTER FOR GoPro® Hero (QTY. 1)B. #6-32 STAINLESS STEEL MACHINE SCREW (QTY. 1)
- C. #6-32 STAINLESS STEEL NYLOCK NUT (QTY. 1)
- D. M4 STAINLESS STEEL FLAT WASHER (QTY. 1)
- E. M5 X 25 STAINLESS STEEL MACHINE SCREW (QTY. 1)

CONNECTING TO CAMERA

ASSEMBLE (A) BALL ADAPTER TO CAMERA CASE USING (B) SCREW, (D) WASHER, AND (C) NUT AS SHOWN. TIGHTEN IN PLACE WITH APPROPRIATE SIZE SCREWDRIVER.





CONNECTING TO MOUNT

WEDGE (A) BALL ADAPTER INTO HINGE OF THE MOUNT BUCKLE, TIGHTEN IN PLACE USING THE (E) SCREW AND FACTORY PROVIDED ACORN NUT.

COMPATIBLE ONLY WITH THE GoPro® <u>VERTICAL</u> QUICK RELEASE BUCKLE, TRIPOD ADAPTER, AND 3-WAY PIVOT ARM COMPONENTS

National Products, Inc. 8410 Dallas Ave S. Seattle, WA 98108 206-763-8361 www.rammount.com

RPR-INS-GOP1


RAM® 1" BALL ADAPTER FOR GoPro® Hero ASSEMBLY GUIDE

PARTS INDEX:

- A. RAM® BALL ADAPTER FOR GoPro® Hero (QTY. 1)
- B. #6-32 STAINLESS STEEL MACHINE SCREW (QTY. 1)
- C. #6-32 STAINLESS STEEL NYLOCK NUT (QTY. 1)
- D. M4 STAINLESS STEEL FLAT WASHER (QTY. 1)
- E. M5 X 25 STAINLESS STEEL MACHINE SCREW (QTY. 1)

CONNECTING TO CAMERA

ASSEMBLE (A) BALL ADAPTER TO CAMERA CASE USING (B) SCREW, (D) WASHER, AND (C) NUT AS SHOWN. TIGHTEN IN PLACE WITH APPROPRIATE SIZE SCREWDRIVER.



CONNECTING TO MOUNT

WEDGE (A) BALL ADAPTER INTO HINGE OF THE MOUNT BUCKLE, TIGHTEN IN PLACE USING THE (E) SCREW AND FACTORY PROVIDED ACORN NUT.

COMPATIBLE ONLY WITH THE GoPro® <u>VERTICAL</u> QUICK RELEASE BUCKLE, TRIPOD ADAPTER, AND 3-WAY PIVOT ARM COMPONENTS

National Products, Inc. 8410 Dallas Ave S. Seattle, WA 98108 206-763-8361 www.rammount.com

RPR-INS-GOP1

RAM MOUNT ACCESSORIES FOR GoPro Hero[™] ADAPTER



The RAM 1" Ball Adapter for the GoPro Hero™ can be configured and customized with any other RAM Mount components. By selecting any double socket arm and any 1" ball base, you can get the best photo and video experience with the ability to mount your GoPro Hero™ virtually anywhere! All RAM Mount components are made in the USA and backed with a Lifetime Warranty.





P/N: RAM-B-201U STANDARD DOUBLE SOCKET ARM OVERALL LENGTH 3 11/16'

P/N: RAM-B-224-1U

POWERFUL SUCTION FOR ANY

WINDOW OR WINDSHIELD



P/N: RAM-B-201U-A SHORT DOUBLE SOCKET ARM OVERALL LENGTH 2 7/16"

P/N: RAM-B-231ZU

FITS ANY RAIL BETWEEN .75'

AND 1 25"



P/N: RAM-B-201U-C LONG DOUBLE SOCKET ARM **OVERALL LENGTH 6**"



P/N: RAP-B-200-12U DOUBLE SOCKET SWIVELARM **OVERALL LENGTH 4 1/4**^{*}



P/N: RAM-B-230U 1" DOUBLE BALL ADAPTER CONNECTS ANY TWO DOUBLE SOCKET ARMS



P/N: RAP-B-121BU TEMPORARY CLAMP BASE CLAMPS TO ANY POST UP TO 1.5'

HUNDREDS OF OTHER COMPONENTS FOR YOUR GoPro Hero™ ADAPTER CAN BE FOUND AT WWW.RAMMOUNT.COM SUGGESTED SEARCH TERMS: "GoPro" AND "B Components"

National Products, Inc. 8410 Dallas Ave S. Seattle, WA 98108 206-763-8361 www.rammount.com

RAM MOUNT ACCESSORIES FOR GoPro Hero[™] ADAPTER

The RAM 1" Ball Adapter for the GoPro Hero™ can be configured and customized with any other RAM Mount components. By selecting any double socket arm and any 1" ball base, you can get the best photo and video experience with the ability to mount your GoPro Hero[™] virtually anywhere! All RAM Mount components are

made in the USA and backed with a Lifetime Warranty.

P/N: RAM-B-201U-C

LONG DOUBLE SOCKET ARM

OVERALL LENGTH 6²





P/N: RAM-B-201U STANDARD DOUBLE SOCKET ARM **OVERALL LENGTH 3 11/16**



P/N: RAM-B-224-1U TWIST-LOCK SUCTION CUP BASE POWERFUL SUCTION FOR ANY WINDOW OR WINDSHIELD



P/N: RAM-B-201U-A

SHORT DOUBLE SOCKET ARM OVERALL LENGTH 2 7/16"

P/N: RAM-B-231ZU RAIL BASE WITH ZINC U-BOLT RAIL BASE WITH STRAP CLAMP FITS ANY RAIL BETWEEN .75" AND 1 25'



P/N: RAM-B-108BU FITS ANY RAIL BETWEEN 1" AND 2 1



P/N: RAM-B-259U GLARE SHIELD CLAMP BASE CLAMPS TO ANYTHING UP TO .5" THICK



P/N: RAP-B-200-12U

DOUBLE SOCKET SWIVELARM

OVERALL LENGTH 4 1/4

P/N: RAM-B-252U BOLT HEAD ADAPTER BASE WITH 11MM HOLE, ADAPTS TO ANY MOTORCYCLE BOLT HEAD



DOUBLE BALL ADAPTER 1 CONNECTS ANY TWO DOUBLE SOCKET ARMS



P/N: RAP-B-121BU TEMPORARY CLAMP BASE CLAMPS TO ANY POST UP TO 1 5

HUNDREDS OF OTHER COMPONENTS FOR YOUR GoPro Hero™ ADAPTER CAN BE FOUND AT WWW.RAMMOUNT.COM SUGGESTED SEARCH TERMS: "GoPro" AND "B Components"

National Products, Inc. 8410 Dallas Ave S. Seattle, WA 98108 206-763-8361 www.rammount.com

P/N: RAM-B-108BU TWIST-LOCK SUCTION CUP BASE RAIL BASE WITH ZINC U-BOLT RAIL BASE WITH STRAP CLAMP GLARE SHIELD CLAMP BASE FITS ANY RAIL BETWEEN 1" AND 2.1



P/N: RAM-B-259U CLAMPS TO ANYTHING UP TO .5" THICK



BOLT HEAD ADAPTER BASE WITH 11MM HOLE, ADAPTS TO ANY MOTORCYCLE BOLT HEAD

P/N: RAM-B-252U