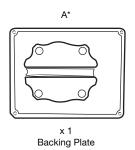


Parts Index

Patent Pending rammount.com/ip

* not to scale



*Size and accessory type may vary

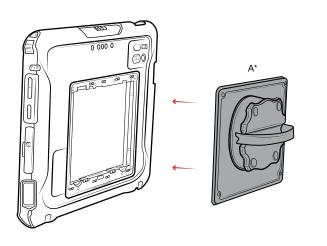
rammount.com

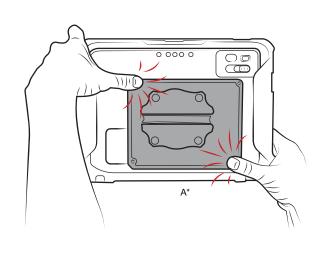
1.800.497.7479 support@rammount.com



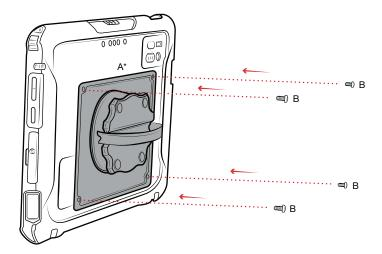
*An additional spare screw is included

1 Remove factory backing from Zebra ET8x device. Snap (A) Backing Plate over device as shown. Firmly press against all four corners to lock plate into place.





2 Secure in place using four (B) Screws.



RMR-INS-ROTO2-ZE22



Safety Precaution

Do not install this product near or over an airbag deployment area or in a location that obstructs the driver's vision or interferes with vehicle operation. National Products, Inc does not assume responsibility or liability for any such personal injury, death or property damage.